

INSTRUCTION MANUAL



WARNING!

All packing materials such as internal bags, plastic collars, plastic films and carton inserts are not part of this product and should be discarded for your child's safety.

Important information

- · This toy is suitable for children aged 36 months and over.
- Please retain this manual for further reference.
- Check tablet regularly and discard if any part is damaged or broken.



PADDINGTON™ and PADDINGTON BEAR™

 $^{\rm o}$ Paddington and Company Limited/Studiocanal S.A.S 2020 Paddington Bear^M, Paddington^M and PB^M are trademarks of Paddington and Company Limited

Licensed on behalf of Studiocanal S.A.S by Copyrights Group www.paddington.com



The Adventures of Paddington

The Paddington Learning Suitcase encourages children to have fun while learning.

there are 5 different activities to explore, with an additional quiz game to test your knowledge!

How to play — Press the On/Off button to turn the suitcase on. Press any image to discover its name and sound.

1 Identify colours

2 Find out about the Brown family...

Press the picture to hear the name of the family
member, then press again to learn more about them.



Numbers and shapes Press once to hear the number, press again for the name of the shape. Quiz game

Press Paddington to hear a quiz question. Select your answer and he will let you know if it's correct or not. Don't worry if it isn't, he will ask you to try again...

Names and sounds
Press any object to
discover its name and
sound

Press the picture once for the phonetic pronunciation of the first letter. Press the picture again for the alternative pronunciation of the letter, as well as the name of the object.

On/Off button
Sound volume
- and +

How to change batteries

- 1. This product requires 3 × AAA (LRO3) 1.5V batteries.
- 2. The batteries supplied with the product are for store demonstration purposes only and we recommend that they are replaced after purchase.
- 3. Use a suitable screwdriver to remove the battery cover located on the rear of the product.
- 4. Remove the old batteries. Insert 3 x AAA batteries, ensuring the + and terminals match the markings on the inside of the compartment.
- 5. Fit the battery compartment cover and tighten the screw to secure (but do not over—tighten).

Important battery information

Batteries must be inserted or removed by an adult.

Do not mix battery types (for example, alkaline and zinc carbon), or old and new batteries.

Do not attempt to recharge non-rechargeable batteries, as they may leak or explode.

Batteries must be inserted with the correct polarity.

Do not short circuit the supply terminals.

Remove exhausted batteries from the toy.

Remove rechargeable batteries from the toy before charging.

Rechargeable batteries must be charged by an adult.

Use only the recommended battery type or their equivalent.

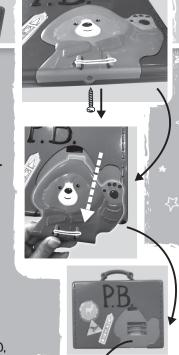
Do not dispose of batteries in fire, as they may leak or explode.


Remove batteries from the toy if it is not being used for an extended period of time.



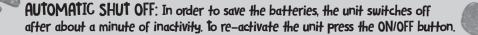
The purpose of the crossed-out wheelie bin symbol is to remind us that most electrical product and batteries contain trace elements which could be harmful to our environment and therefore our health. We must all be careful to dispose of them

responsibly in a specifically designated way – either using a collection scheme or into the correctly labelled civic amenity (NOT into general waste) – this will help your local authority to arrange to recycle or dispose of them in the appropriate manner.











Trouble Shooting

<i>۲</i> ۷	A
If the tablet does not turn on	Check that the batteries are installed correctly, or install new batteries.
If the volume is too low	Install new batteries
The sounds are abnormally quick or slow	Install new batteries
If there is a continuous buzzing sound	Install new batteries
If the light of the toy becomes dim	Install new batteries

Important Information

Care instructions

- · Keep the tablet clean by wiping it with a slightly damp cloth
- · Keep the tablet out of direct sunlight and away from any direct heat source
- Do not expose the tablet to moisture or water

This product complies with the essential requirements of the European Toy Safety Directive.



Trends UK Ltd., Greatworth Hall, Banbury, OX17 2DH. UK Email: trends@jgdirect.net

Trends Toys Ireland, 8-9 Marino Mart, Dublin 3, D03 P590



Customer Services: +44 (0)1702 208175

For more fun learning toys go to www.trendsuk.co.uk





Item Number: PB22